



Key Indices Update

Indices	Close	Change (%)
Nifty	24302.15	0.06 🗷
Sensex	80049.67	0.08 🗷
Midcap	56618.60	0.58 🗷
Smallcap	18792.95	0.49 🗷

Trend Strength Indicator

Nifty 50 Stocks above 200 EMA	NSE Advance / Decline
47	1504/1146

Key Data

Data	Current	Previous
Dow Jones	39,340.1	39,313.4
U.S. Dollar Index	105.07	105.26
Brent Crude (USD/BBL)	87.03	86.99
US 10Y Bond Yield (%)	4.37	4.36
India 10Y Bond Yield (%)	7.00	7.00

Sectoral Data

Sector	Close	Change (%)
BANKNIFTY	53084.55	لا 0.01
NIFTYAUTO	25392.25	0.83 🗷
NIFTYENERG	41867.6	0.2 7
NIFTYFINSR	25788	0.13 7
NIFTYFMCG	57094.6	ע 1.00
NIFTYIT	37730.15	1.11 7
NIFTYMEDIA	2044.65	0.46 🗵
NIFTYMETAL	9947.25	0.07 🗷
NIFTYPHARM	20218.4	1.52 🗷
NIFTYREALT	1117.7	0.35 🗷

Flls F&O Data

Sector	Buy/Sell	Change in OI
Index Futures	898.20	3.05%
Index Options	-18257.74	-18.92%
Stock Futures	-1489.86	-0.16%
Stock Options	-87.17	10.03%

FII & DII Cash Segment (₹ in cr)

Category	Amount	MTD	YTD
FII	2576	5634	-113964
DII	-2375	1266	241678

Fundamental

Refer Page 02

JULY 05, **2024**

Stock for Investment

Stock Name	Sector	*CMP (₹)	^TP (₹)	Upside
SBIN	Bank	839	975	16.2%
^Time horizon - 9-12 Months			*(CMP as on Jul 04, 2024

Top News

- + RailTel Corporation has received the work order from Webel Technology for Work Order amounting to Rs. 23,96,16,993.
- + Raymond announced the vertical demerger of its Real Estate Business into its wholly owned subsidiary, Raymond Realty.

Technical

Refer Page 03-04

- + Nifty traded within a narrow range and ended nearly unchanged, pausing after Wednesday's gains.
- Mixed trend with pharmaceuticals, IT, and automotive sectors seeing moderate gains, while FMCG and metals remained subdued.
- + It would be prudent to take some profits and wait for a potential dip before considering new long positions in the index.
- → Stock of the Day VEDL.

Derivatives

Refer Page 05-06

- + Fils **bought** index futures worth INR 898cr, but they **remained sellers** in stock futures worth INR 1489 cr.
- → Both the indices futures saw some addition in their OI; Nifty@0.62% and Banknifty@1.1%.
- + **Sharp fall** in IVs was seen in both the indices due to selling near ATM strikes; Nifty @ 12.1% & Banknifty @ 15.9%.
- + Shorts formed in names like RAMCOCEM, BANDHANBNK, JKCEMENT & TECHM.
- + Long formations seen in LUPIN, ATUL, PEL & GNFC.





Fundamental

Top **News**

01

RailTel Corporation has received the work order from Webel Technology for Work Order amounting to Rs. 23,96,16,993 (Including Tax) for Upgradation and Enhancement of existing IT & Non-IT DC infrastructure at WBSDC Monibhandar

02

Raymond announced the vertical demerger of its Real Estate Business into its wholly owned subsidiary, Raymond Realty. Upon completion of this demerger, Raymond Ltd and Raymond Realty will operate as separate listed entities within the Raymond Group post all statutory approvals.

03

Solar Industries, a global company specializing in the design, development, manufacture, and application of energetic materials for mining, defence & space applications have acquired a majority stake in "Problast BS (Pty) Ltd" South Africa, through its South African subsidiary "Solar Mining Services" (the Company).

04

Mangalam Pooja Stores is now a wholly owned subsidiary Company of 'Mangalam Organics' pursuant to the acquisition of 10% holding in equity shares amounting to Rs. 1,00,000 (10,000 equity Shares of Rs. 10 each) form the individual investor (Mr. Sandeep Shriya).

05

ICRA has upgraded the rating of The Tata Power Company's Long-Term rating on the bank and debt facilities from 'ICRA AA/Positive' to 'ICRA AA+/Stable'.

Stock for Investment

State Bank of India

Stock Symbol	SBIN
Sector	Bank
*CMP (₹)	839
^Target Price (₹)	975
Upside	16.2%

- + SBI is a leading PSU bank with an asset size of ~Rs 37 lakhs cr. It has a market share of ~19% in advances and ~23% in deposits as on Q4FY24.
- During Q4FY24, its net interest income increased by 4.6% QoQ/3.1%
 YoY. Net interest margin during the quarter improved sequentially by 6bps, however, on YoY basis it declined by 37bps. Advances/deposits increased by 15%/11% YoY.
- + The management expects that **credit growth** will by **14-16% in FY25** which remains **higher** than the industry while it expects **deposits** to **grow** at **13-15% YoY** which is line with the industry growth rate. **Cost of deposits** is expected to **stabilize** in the coming quarters which shall **aid** the **margins**.
- + Going forward, bank is seeing improvement in asset quality across segments as all the segments reported decline in NPA ratio. The management remains confident about the NIMs projection in FY25 and expects that NIM would remain at current level.
- + Financially, we expect its NII/PPOP/PAT to grow at a CAGR of 27.3%/22.1%/22.5% over FY24-26E and thus maintain Buy with a target price of Rs 975.

*CMP as on Jul 04, 2024 ^Time horizon - 9-12 Months





Technicals

Looking slightly stretched. Wait for a dip and stay stock specific.

NIFTY	S1	\$2	R1	R2
24302.15 715.65 (0.06%)	24200	24000	24400	24500



- + Nifty traded within a narrow range and ended nearly unchanged, pausing after Wednesday's gains.
- Mixed trend with pharmaceuticals, IT, and automotive sectors seeing moderate gains, while FMCG and metals remained subdued.
- + It would be prudent to take some profits and wait for a potential dip before considering new long positions in the index.
- Traders should focus more on stock selection and utilize dip/consolidation to add quality names.

BANKNIFTY	S1	\$2	R1	R2
53103.70 714.45 (0.03%)	52650	52350	53300	53600



- + Banking index remained volatile and lackluster throughout the day to finally settled almost unchanged.
- Mixed trend was witnessed among the banking majors. Wherein ICICI Bank and Kotak Bank performed well. While HDFC Bank and Indusin Bank capped the upside.
- Banking index lacking momentum, as we are seeing mixed trend among the banking majors.
- + Thus traders should focus more on stock selection and risk management.





Technicals

Stock of the day	Recom.	CMP (₹)	Range*	SL	Target
VEDL	BUY	469.10	468-470	456	495



Price %

19.23 7

9.11 7

7.65 7

5.61 7

5.32 7

- Selective Metal stocks are showing some traction and VEDL among the pack has registered a breakout on the daily chart.
- The stock has recorded a breakout from intermediate falling resistance trendline holding above its short term moving average.
- Considering price action and volume activity, prices looks set to surpass its previous swing high.
- Traders can consider fresh longs in the mentioned range.

"	Name	Price
Stocks	MAZDOCK	5585.50
_ =	SUVEN	115.85
Momentum Midca	HUDCO	325.05
ome 1	NIITLTD	117.60
ž	HFCL	125.02

Name	Price	
LUPIN	1759.30	
LAURUSLABS	454.45	
METROPOLIS	2086.45	
LALPATHLAB	2906.65	
TCS	4020.95	

N S	Name	Price	Price %
Gainers	LUPIN	1759.30	7.89 🗷
	LAURUSLABS	454.45	4.02 🗷
5 F&O	COFORGE	5898.70	3.83 🗷
p 5	ZYDUSLIFE	1137.05	3.82 🗷
Top	PERSISTENT	4750.90	3.43 🗷

Name	Price	Price %	Тор
RAMCOCEM	819.30	2.48 🗵	បា
HDFCBANK	1727.15	2.35 🗵	F&O
BAJFINANCE	7107.05	لا 2.09	
MGL	1666.15	וא 1.84	Losers
SUNTV	781.05	וע 1.83	K

	Name	Price	Price %
arts	GRANULES	514.40	2.84 7
Charts	HCLTECH	1522.35	2.79 7
Bullish (LAURUSLABS	454.45	4.02 7
Bu	LUPIN	1759.30	7.89 🗷
	RECLTD	575.65	2.37 7

Name	Price	Price %	
BPCL	303.00	ון 1.17	Bearish
M&MFIN	298.20	וצ 1.71	
TATACOMM	1876.30	ע 0.97	Charts
UBL	2012.00	וו 1.17	쿲
ZEEL	150.02	لا 0.53	

Price %

7.89 7

4.02 7

3.08 7

3.03 7 1.40 7 Range Breakout Breakdown





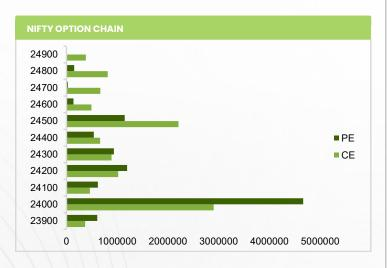
Derivatives

Avoid Fresh Longs as of Now, Look For Only Buying the Dips!!

Nifty 24359.45 OI (In contracts) 642744 CHANGE IN OI (%) 0.60 PRICE CHANGE (%) 0.00 IMPLICATION LONG BUILDUP

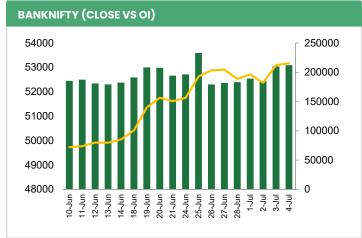
- Nifty futures closed below the VWAP of 24,393 with OI addition of 0.62%. Fall in IV was seen now at 12.1% and PCR - OI at 1.27.
- + Index witnessed profit taking after making record highs and settled on a flattish note. No major change in OI was seen in its futures. A mixed participation was seen from the sectorial front where Pharma, Textile we among the top gainers and Cement saw some profit taking. Going forward, we may see some range bound activity in the market as 24300 straddle is active. CONTINUE BUYING ON DIPS APPROACH.

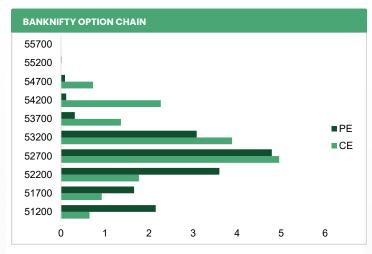




Banknifty	
Banknifty	53166.20
OI (In lakhs)	212094
CHANGE IN OI (%)	1.10
PRICE CHANGE (%)	0.10
IMPLICATION	LONG RUILDUP

- → Banknifty futures closed above the VWAP of 53,074 with OI addition of 1.1%. Fall in IV was seen now at 15.9% and PCR – OI at 1.12.
- → Taking a breather, Banking Index ended the session with marginal gains. Meanwhile 1.1% OI addition was seen from its futures. A mixed trend was seen from the giants wherein ICICIBANK & KOTAKBANK were top gainers. In coming days we may see some muted sessions in the index. So avoid fresh longs from current levels and LOOK FOR ONLY BUYING THE DIPS.









Derivatives

0
3
ਰ
=
3
m
တ
\subseteq
0

Symbol	Price	Price %	OI	OI %
LUPIN	1760.35	7.6	25238	41.7
ATUL	6762.35	2.3	6884	14.4
PEL	940.35	0.1	22989	12.3
GNFC	731.95	0.5	5728	11.6
GRANULES	517.45	2.8	5973	10.9

Short Buildup

Symbol	Price	Price %	OI	OI %
RAMCOCEM	821.3	-2.8	9961	11.4
BANDHANBNK	208.5	-1.6	42745	10.2
JKCEMENT	4263.95	-0.8	6049	9.9
ТЕСНМ	1466.35	-1.4	28359	6.7
CANFINHOME	889.75	-1.6	6397	6.3

Stock Dynamics

- **RAMCOCEM** saw sharp price cut with OI addition of 11.4%. The next support for the stock lies at 800 levels.
- ★ ATUL continued its upward momentum with rise in OI of 14.4%. One should continue to hold longs with stop at 6510
- → After a vertical rally **PEL** saw some pause with OI addition of 12.3%. Stay light as the stock is nearing its resistance zone of 960.
- + **JKCEMENT** continued its negative tone but saw some recovery in the second half. Wait for the stock to stabilize a bit for creating fresh longs.
- + **LUPIN** witnessed a sharp rise in price with massive OI addition of 41.7%, ride the trend with stop at 1720.
- → After a sharp rally **TECHM** saw some profit taking at higher levels with OI bulidup of 6.7%. Stay positively biased till the stock is trading above 1410 mark.

vifty 50

Symbol	Price	Price %	OI	OI %
ADANIENT	3155.6	-1.6	56578	1.8
ADANIPORTS	1508.2	-0.5	72164	0.3
APOLLOHOSP	6239.3	0.3	17082	-1.5
ASIANPAINT	2940.9	0.4	62657	0.2
AXISBANK	1283.0	0.2	64385	-3.8
BAJAJ-AUTO	9516.5	0.4	30589	2.2
BAJAJFINSV	1589.9	-0.6	25848	-0.9
BAJFINANCE	7127.8	-2.4	76131	5.8
BHARTIARTL	1430.8	0.2	104310	1.1
BPCL	303.9	-1.2	35783	-1.1
BRITANNIA	5442.8	-0.7	13496	-0.4
CIPLA	1488.8	0.0	17458	5.3
COALINDIA	491.5	0.8	27187	-1.6
DIVISLAB	4564.2	-0.3	11367	1.9
DRREDDY	6464.5	0.8	22100	2.7
EICHERMOT	4714.4	-0.1	19829	-0.3
GRASIM	2741.3	-0.4	30623	-2.9
HCLTECH	1512.5	2.5	53582	-6.3
HDFCBANK	1736.3	-2.0	261583	2.2
HDFCLIFE	605.7	1.3	32888	-0.5
HEROMOTOCO	5582.6	-0.5	28073	-0.3
HINDALCO	695.7	0.0	30677	1.1
HINDUNILVR	2509.3	-0.5	61069	3.2
ICICIBANK	1234.1	2.3	120212	-1.4
INDUSINDBK	1450.4	-0.7	57693	-0.9

INFY 1652.8 1.1 117906 -3.2 ITC 430.3 0.2 68856 -2.0 JSWSTEEL 942.1 -0.6 25769 -1.4 KOTAKBANK 1838.4 1.1 94242 -2.4 LT 3591.7 -1.0 113382 0.7 LTIM 5480.8 -0.2 23899 -1.1 M&M 2891.5 0.7 40068 -0.9 MARUTI 12153.0 -0.3 71398 0.5 NESTLEIND 2542.6 -0.3 30274 -1.1 NTPC 374.9 0.1 64802 0.8 ONGC 278.2 0.7 39889 0.2 POWERGRID 336.6 -0.2 18637 -0.6 RELIANCE 3117.1 -0.2 143153 0.2 SBILIFE 1511.7 0.7 24843 -3.0 SUNPHARMA 1559.4 1.7 49748 -0.6 TATACONSUM	Symbol	Price	Price %	OI	01%
JSWSTEEL 942.1 -0.6 25769 -1.4 KOTAKBANK 1838.4 1.1 94242 -2.4 LT 3591.7 -1.0 113382 0.7 LTIM 5480.8 -0.2 23899 -1.1 M&M 2891.5 0.7 40068 -0.9 MARUTI 12153.0 -0.3 71398 0.5 NESTLEIND 2542.6 -0.3 30274 -1.1 NTPC 374.9 0.1 64802 0.8 ONGC 278.2 0.7 39889 0.2 POWERGRID 336.6 -0.2 18637 -0.6 RELIANCE 3117.1 -0.2 143153 0.2 SBILIFE 1511.7 0.7 24843 -3.0 SBIN 843.9 0.0 128983 0.3 SUNPHARMA 1559.4 1.7 49748 -0.6 TATACONSUM 1140.9 -0.8 23432 -2.2 TATASTEEL	INFY	1652.8	1.1	117906	-3.2
KOTAKBANK 1838.4 1.1 94242 -2.4 LT 3591.7 -1.0 113382 0.7 LTIM 5480.8 -0.2 23899 -1.1 M&M 2891.5 0.7 40068 -0.9 MARUTI 12153.0 -0.3 71398 0.5 NESTLEIND 2542.6 -0.3 30274 -1.1 NTPC 374.9 0.1 64802 0.8 ONGC 278.2 0.7 39889 0.2 POWERGRID 336.6 -0.2 18637 -0.6 RELIANCE 3117.1 -0.2 143153 0.2 SBILIFE 1511.7 0.7 24843 -3.0 SBIN 843.9 0.0 128983 0.3 SUNPHARMA 1559.4 1.7 49748 -0.6 TATACONSUM 1140.9 -0.8 23432 -2.2 TCS 4020.2 1.1 100084 -4.2 TECHM 14	ITC	430.3	0.2	68856	-2.0
LT 3591.7 -1.0 113382 0.7 LTIM 5480.8 -0.2 23899 -1.1 M&M 2891.5 0.7 40068 -0.9 MARUTI 12153.0 -0.3 71398 0.5 NESTLEIND 2542.6 -0.3 30274 -1.1 NTPC 374.9 0.1 64802 0.8 ONGC 278.2 0.7 39889 0.2 POWERGRID 336.6 -0.2 18637 -0.6 RELIANCE 3117.1 -0.2 143153 0.2 SBILIFE 1511.7 0.7 24843 -3.0 SBIN 843.9 0.0 128983 0.3 SUNPHARMA 1559.4 1.7 49748 -0.6 TATACONSUM 1140.9 -0.8 23432 -2.2 TATAMOTORS 1003.9 2.3 123132 -0.7 TATASTEEL 177.0 -0.2 40226 -2.0 TCS 4020.2 1.1 100084 -4.2 TECHM 1466.4 -1.4 28359 6.7 TITAN 3346.5 -0.7 51706 1.3 ULTRACEMCO 11775.0 -0.7 25475 0.3 UPL 572.3 -0.3 27963 0.8	JSWSTEEL	942.1	-0.6	25769	-1.4
LTIM 5480.8 -0.2 23899 -1.1 M&M 2891.5 0.7 40068 -0.9 MARUTI 12153.0 -0.3 71398 0.5 NESTLEIND 2542.6 -0.3 30274 -1.1 NTPC 374.9 0.1 64802 0.8 ONGC 278.2 0.7 39889 0.2 POWERGRID 336.6 -0.2 18637 -0.6 RELIANCE 3117.1 -0.2 143153 0.2 SBILIFE 1511.7 0.7 24843 -3.0 SBIN 843.9 0.0 128983 0.3 SUNPHARMA 1559.4 1.7 49748 -0.6 TATACONSUM 1140.9 -0.8 23432 -2.2 TATAMOTORS 1003.9 2.3 123132 -0.7 TATASTEEL 177.0 -0.2 40226 -2.0 TCS 4020.2 1.1 100084 -4.2 TECHM 1466.4 -1.4 28359 6.7 TITAN 3346.5 -0.7 51706 1.3 ULTRACEMCO 11775.0 -0.7 25475 0.3 UPL 572.3 -0.3 27963 0.8	KOTAKBANK	1838.4	1.1	94242	-2.4
M&M 2891.5 0.7 40068 -0.9 MARUTI 12153.0 -0.3 71398 0.5 NESTLEIND 2542.6 -0.3 30274 -1.1 NTPC 374.9 0.1 64802 0.8 ONGC 278.2 0.7 39889 0.2 POWERGRID 336.6 -0.2 18637 -0.6 RELIANCE 3117.1 -0.2 143153 0.2 SBILIFE 1511.7 0.7 24843 -3.0 SBIN 843.9 0.0 128983 0.3 SUNPHARMA 1559.4 1.7 49748 -0.6 TATACONSUM 1140.9 -0.8 23432 -2.2 TATASTEEL 177.0 -0.2 40226 -2.0 TCS 4020.2 1.1 100084 -4.2 TECHM 1466.4 -1.4 28359 6.7 TITAN 3346.5 -0.7 51706 1.3 ULTRACEMCO	LT	3591.7	-1.0	113382	0.7
MARUTI 12153.0 -0.3 71398 0.5 NESTLEIND 2542.6 -0.3 30274 -1.1 NTPC 374.9 0.1 64802 0.8 ONGC 278.2 0.7 39889 0.2 POWERGRID 336.6 -0.2 18637 -0.6 RELIANCE 3117.1 -0.2 143153 0.2 SBILIFE 1511.7 0.7 24843 -3.0 SBIN 843.9 0.0 128983 0.3 SUNPHARMA 1559.4 1.7 49748 -0.6 TATACONSUM 1140.9 -0.8 23432 -2.2 TATAMOTORS 1003.9 2.3 123132 -0.7 TCS 4020.2 1.1 100084 -4.2 TECHM 1466.4 -1.4 28359 6.7 TITAN 3346.5 -0.7 51706 1.3 ULTRACEMCO 11775.0 -0.7 25475 0.3 UPL	LTIM	5480.8	-0.2	23899	-1.1
NESTLEIND 2542.6 -0.3 30274 -1.1 NTPC 374.9 0.1 64802 0.8 ONGC 278.2 0.7 39889 0.2 POWERGRID 336.6 -0.2 18637 -0.6 RELIANCE 3117.1 -0.2 143153 0.2 SBILIFE 1511.7 0.7 24843 -3.0 SBIN 843.9 0.0 128983 0.3 SUNPHARMA 1559.4 1.7 49748 -0.6 TATACONSUM 1140.9 -0.8 23432 -2.2 TATAMOTORS 1003.9 2.3 123132 -0.7 TCS 4020.2 1.1 100084 -4.2 TECHM 1466.4 -1.4 28359 6.7 TITAN 3346.5 -0.7 51706 1.3 ULTRACEMCO 11775.0 -0.7 25475 0.3 UPL 572.3 -0.3 27963 0.8	M&M	2891.5	0.7	40068	-0.9
NTPC 374.9 0.1 64802 0.8 ONGC 278.2 0.7 39889 0.2 POWERGRID 336.6 -0.2 18637 -0.6 RELIANCE 3117.1 -0.2 143153 0.2 SBILIFE 1511.7 0.7 24843 -3.0 SBIN 843.9 0.0 128983 0.3 SUNPHARMA 1559.4 1.7 49748 -0.6 TATACONSUM 1140.9 -0.8 23432 -2.2 TATAMOTORS 1003.9 2.3 123132 -0.7 TCS 4020.2 1.1 100084 -4.2 TECHM 1466.4 -1.4 28359 6.7 TITAN 3346.5 -0.7 51706 1.3 ULTRACEMCO 11775.0 -0.7 25475 0.3 UPL 572.3 -0.3 27963 0.8	MARUTI	12153.0	-0.3	71398	0.5
ONGC 278.2 0.7 39889 0.2 POWERGRID 336.6 -0.2 18637 -0.6 RELIANCE 3117.1 -0.2 143153 0.2 SBILIFE 1511.7 0.7 24843 -3.0 SBIN 843.9 0.0 128983 0.3 SUNPHARMA 1559.4 1.7 49748 -0.6 TATACONSUM 1140.9 -0.8 23432 -2.2 TATAMOTORS 1003.9 2.3 123132 -0.7 TCS 4020.2 1.1 100084 -4.2 TECHM 1466.4 -1.4 28359 6.7 TITAN 3346.5 -0.7 51706 1.3 ULTRACEMCO 11775.0 -0.7 25475 0.3 UPL 572.3 -0.3 27963 0.8	NESTLEIND	2542.6	-0.3	30274	-1.1
POWERGRID 336.6 -0.2 18637 -0.6 RELIANCE 3117.1 -0.2 143153 0.2 SBILIFE 1511.7 0.7 24843 -3.0 SBIN 843.9 0.0 128983 0.3 SUNPHARMA 1559.4 1.7 49748 -0.6 TATACONSUM 1140.9 -0.8 23432 -2.2 TATAMOTORS 1003.9 2.3 123132 -0.7 TATASTEEL 177.0 -0.2 40226 -2.0 TCS 4020.2 1.1 100084 -4.2 TECHM 1466.4 -1.4 28359 6.7 TITAN 3346.5 -0.7 51706 1.3 ULTRACEMCO 11775.0 -0.7 25475 0.3 UPL 572.3 -0.3 27963 0.8	NTPC	374.9	0.1	64802	0.8
RELIANCE 3117.1 -0.2 143153 0.2 SBILIFE 1511.7 0.7 24843 -3.0 SBIN 843.9 0.0 128983 0.3 SUNPHARMA 1559.4 1.7 49748 -0.6 TATACONSUM 1140.9 -0.8 23432 -2.2 TATAMOTORS 1003.9 2.3 123132 -0.7 TATASTEEL 177.0 -0.2 40226 -2.0 TCS 4020.2 1.1 100084 -4.2 TECHM 1466.4 -1.4 28359 6.7 TITAN 3346.5 -0.7 51706 1.3 ULTRACEMCO 11775.0 -0.7 25475 0.3 UPL 572.3 -0.3 27963 0.8	ONGC	278.2	0.7	39889	0.2
SBILIFE 1511.7 0.7 24843 -3.0 SBIN 843.9 0.0 128983 0.3 SUNPHARMA 1559.4 1.7 49748 -0.6 TATACONSUM 1140.9 -0.8 23432 -2.2 TATAMOTORS 1003.9 2.3 123132 -0.7 TATASTEEL 177.0 -0.2 40226 -2.0 TCS 4020.2 1.1 100084 -4.2 TECHM 1466.4 -1.4 28359 6.7 TITAN 3346.5 -0.7 51706 1.3 ULTRACEMCO 11775.0 -0.7 25475 0.3 UPL 572.3 -0.3 27963 0.8	POWERGRID	336.6	-0.2	18637	-0.6
SBIN 843.9 0.0 128983 0.3 SUNPHARMA 1559.4 1.7 49748 -0.6 TATACONSUM 1140.9 -0.8 23432 -2.2 TATAMOTORS 1003.9 2.3 123132 -0.7 TATASTEEL 177.0 -0.2 40226 -2.0 TCS 4020.2 1.1 100084 -4.2 TECHM 1466.4 -1.4 28359 6.7 TITAN 3346.5 -0.7 51706 1.3 ULTRACEMCO 11775.0 -0.7 25475 0.3 UPL 572.3 -0.3 27963 0.8	RELIANCE	3117.1	-0.2	143153	0.2
SUNPHARMA 1559.4 1.7 49748 -0.6 TATACONSUM 1140.9 -0.8 23432 -2.2 TATAMOTORS 1003.9 2.3 123132 -0.7 TATASTEEL 177.0 -0.2 40226 -2.0 TCS 4020.2 1.1 100084 -4.2 TECHM 1466.4 -1.4 28359 6.7 TITAN 3346.5 -0.7 51706 1.3 ULTRACEMCO 11775.0 -0.7 25475 0.3 UPL 572.3 -0.3 27963 0.8	SBILIFE	1511.7	0.7	24843	-3.0
TATACONSUM 1140.9 -0.8 23432 -2.2 TATAMOTORS 1003.9 2.3 123132 -0.7 TATASTEEL 177.0 -0.2 40226 -2.0 TCS 4020.2 1.1 100084 -4.2 TECHM 1466.4 -1.4 28359 6.7 TITAN 3346.5 -0.7 51706 1.3 ULTRACEMCO 11775.0 -0.7 25475 0.3 UPL 572.3 -0.3 27963 0.8	SBIN	843.9	0.0	128983	0.3
TATAMOTORS 1003.9 2.3 123132 -0.7 TATASTEEL 177.0 -0.2 40226 -2.0 TCS 4020.2 1.1 100084 -4.2 TECHM 1466.4 -1.4 28359 6.7 TITAN 3346.5 -0.7 51706 1.3 ULTRACEMCO 11775.0 -0.7 25475 0.3 UPL 572.3 -0.3 27963 0.8	SUNPHARMA	1559.4	1.7	49748	-0.6
TATASTEEL 177.0 -0.2 40226 -2.0 TCS 4020.2 1.1 100084 -4.2 TECHM 1466.4 -1.4 28359 6.7 TITAN 3346.5 -0.7 51706 1.3 ULTRACEMCO 11775.0 -0.7 25475 0.3 UPL 572.3 -0.3 27963 0.8	TATACONSUM	1140.9	-0.8	23432	-2.2
TCS 4020.2 1.1 100084 -4.2 TECHM 1466.4 -1.4 28359 6.7 TITAN 3346.5 -0.7 51706 1.3 ULTRACEMCO 11775.0 -0.7 25475 0.3 UPL 572.3 -0.3 27963 0.8	TATAMOTORS	1003.9	2.3	123132	-0.7
TECHM 1466.4 -1.4 28359 6.7 TITAN 3346.5 -0.7 51706 1.3 ULTRACEMCO 11775.0 -0.7 25475 0.3 UPL 572.3 -0.3 27963 0.8	TATASTEEL	177.0	-0.2	40226	-2.0
TITAN 3346.5 -0.7 51706 1.3 ULTRACEMCO 11775.0 -0.7 25475 0.3 UPL 572.3 -0.3 27963 0.8	TCS	4020.2	1.1	100084	-4.2
ULTRACEMCO 11775.0 -0.7 25475 0.3 UPL 572.3 -0.3 27963 0.8	TECHM	1466.4	-1.4	28359	6.7
UPL 572.3 -0.3 27963 0.8	TITAN	3346.5	-0.7	51706	1.3
	ULTRACEMCO	11775.0	-0.7	25475	0.3
WIPRO 532.8 -1.7 41346 3.8	UPL	572.3	-0.3	27963	0.8
	WIPRO	532.8	-1.7	41346	3.8





Research Team

Name	Email ID
Ajit Mishra	ajit.mishra@religare.com
Gaurav Arora	gaurav.arora3@religare.com
Abhijeet Banerjee	abhijeet.banerjee@religare.com
Gaurav Sharma	gauravsharma2@religare.com
Rohan Shah	rohan.shah@religare.com
Ashwani Harit	ashwani.harit@religare.com
Divya Parmar	divya.parmar@religare.com





Disclaimer

Before you use this research report, please ensure to go through the disclosure inter-alia as required under Securities and Exchange Board of India (Research Analysts)

Regulations, 2014 and Research Disclaimer at the following link: https://www.religareonline.com/disclaimer

Specific analyst(s) specific disclosure(s) inter-alia as required under Securities and Exchange Board of India (Research Analysts) Regulations, 2014 is/are as under:

Statements on ownership and material conflicts of interest, compensation—Research Analyst (RA) [Please note that only in case of multiple RAs, if in the event answers differ inter-se between the RAs, then RA specific answer with respect to questions under F(a) to F(j) below, are given separately]:

S. No.	Statement		Answer	
		Yes	No	
	I/we or any of my/our relative has any financial interest in the subject company? [If answer is yes, nature of Interest is given below this table]		No	
	I/we or any of my/our relatives, have actual/beneficial ownership of one percent. or more securities of the subject company, at the end of the month immediately preceding the date of publication of the research report or date of the public appearance?		No	
	I/we or any of my/our relative, has any other material conflict of interest at the time of publication of the research report or at the time of public appearance?		No	
	I/we have received any compensation from the subject company in the past twelve months?		No	
	I/we have managed or co-managed public offering of securities for the subject company in the past twelve months?		No	
	I/we have received any compensation for brokerage services from the subject company in the past twelve months?		No	
	I/we have received any compensation for products or services other than brokerage services from the subject company in the past twelve months?		No	
	I/we have received any compensation or other benefits from the subject company or third party in connection with the research report?		No	
	I/we have served as an officer, director or employee of the subject company?		No	
	I/we have been engaged in market making activity for the subject company?		No	

Nature of Interest if answer to F(a) above is Yes:	Name(s) with Signature(s) of RA(s)

[Please note that only in case of multiple RAs and if the answers differ inter-se between the RAs, then RA specific answer with respect to questions under F(a) to F(j) above, are given below]

SS. No.	Name(s) of RA.	Signatures of RA	Serial Question of question which the signing RA needs to make a separate declaration / answer	Yes	No

Copyright in this document vests exclusively with RBL. This information should not be reproduced or redistributed or passed on directly or indirectly in any form to any other person or published, copied, in whole or in part, for any purpose, without prior written permission from RBL. We do not guarantee the integrity of any emails or attached files and are not responsible for any changes made to them by any other person.

No representations are being made about the performance or activities unless accompanied by data regarding performance, disclosures of all the risk factors, etc. and disclaimer that "Such representations are not indicative of future results"